# LF Ruffer Absolute Return Fund

# Positive absolute returns with low volatility

During December, the fund price rose by 1.5%. This compared with a rise of 3.9% in the FTSE All-Share and an increase of 1.6% in the FTSE Govt All Stocks Index (all figures total returns in sterling). This brought the return for 2020 to +9.7%, which was a good result relative to the fund's objectives, both in terms of the absolute performance and also in the all-weather nature of the positive returns made in rising and falling markets.

Christmas may have been cancelled for millions but, for markets, December continued to proffer gifts: equities, bonds and gold all rose. November's historic vaccine-induced recovery of value stocks may have waned as the second wave broke, but this weakness gave us the chance to add to favoured names. So, too, did the back and forth of political pantomimes. In America, Congress played chicken over additional fiscal stimulus, agreeing a deal at the eleventh hour. In the UK, Brexit's 'Deal or No Deal?' festive special ran to the wire, but the resulting deal should be enough to remove the uncertainties that have made UK stocks anomalously cheap. Profit-taking elsewhere kept the fund's equity allocation largely unchanged at around 40%. Equities accounted for just under 2% of performance in December.

Gold exposure added a further 0.4% and it remains a key protection against accelerating paper currency debasement, alongside the inflation-protected bonds (c 35%) which did little this month. In December, as for 2020 as a whole, the tsunami of crisis stimulus helped lift most financial asset prices whose returns disguise the underlying human and economic tragedies of the pandemic. Gold rose 25% (in USD) over the year and mining stocks held in the fund did better still, making them one of the biggest performance contributors for 2020. But new redoubts against currency compromise may also be emerging. The fund recently gained exposure to cryptocurrency bitcoin via the Ruffer Multi Strategies Fund – also home to powerful credit market defences. As Brexit talks entered their unpredictable final stretch, we increased exposure to the US dollar (from around 7% to 17%). The greenback could still prove a powerful protection in a world starved of conventional offsets if volatility erupts again. With the pound rising into the Brexit deal, dollar exposure was a small headwind.

What of the road ahead? Froth is clearly building in some corners of the market as evidenced by booming IPOs and the use of blank-cheque SPACs (Special Purpose Acquisition Companies). But market consensus expects that the combination of ongoing fiscal and monetary support, pent-up demand and vaccine-induced economic re-opening will drive another positive year for stocks and a rotation of 'growth' to 'value' sectors. If so, the portfolio's bias to economically sensitive equities should power returns. Yet 2020's lived experience surely underlines the need to prepare for the unexpected. It also suggests investors should focus more on what Michele Wucker described as 'gray rhinos': big risks hiding in plain sight which are ignored. Ballooning debt, inflation risk, currency compromise and political instability are clear examples. 2020 has acted as a 'great acceleration' of existing trends, fattening these 'gray rhinos' and making a world of higher volatility and deeper financial repression more likely. It will pay to be prepared. As always, we retain a balance of assets to protect and grow your investment whatever the weather.

Ruffer performance is shown after deduction of all fees and management charges, and on the basis of income being reinvested. Past performance is not a guide to future performance. The value of the shares and the income from them can go down as well as up and you may not get back the full amount originally invested. The value of overseas investments will be influenced by the rate of exchange.



I class December 2020 Issue 178

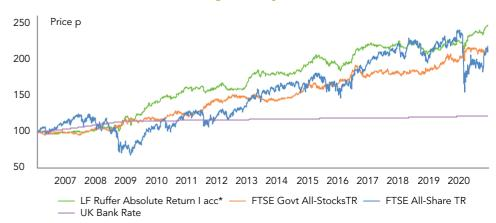
190.46

247.60

#### Investment objective

The fund aims to achieve low volatility and positive returns in all market conditions from an actively managed portfolio of equities or equity related securities (including convertibles), corporate and government bonds and currencies. Capital invested is at risk and there is no guarantee that a positive return will be delivered over any one or a number of twelve-month periods. The fund may also invest in collective investment schemes, cash, money market instruments and derivatives and forward transactions. Pervading this objective is a fundamental philosophy of capital preservation. In selecting investments the fund will adopt a stock picking approach and will not adopt any investment weightings by reference to any benchmark.

#### Performance since fund launch on 31 January 2006



Performance %	Share price as at 31 December 2020
1.5	l income
9.7	I accumulation
9.7	
11.8	
28.0	
53.5	
	1.5 9.7 9.7 11.8 28.0

12 month performance to December 2020 %	2016	2017	2018	2019	2020
LF Ruffer Absolute Return I acc*	13.1	1.2	-6.3	8.7	9.7
FTSE Govt All-StocksTR	10.1	1.8	0.6	6.9	8.3
FTSE All-Share TR	16.8	13.1	-9.5	19.2	-9.8
UK Bank Rate	0.4	0.3	0.6	0.8	0.2

Source: Ruffer LLP, FTSE International (FTSE)†. \* This share class has performance data calculated prior to the inception date, 8 Aug 2012. This is based upon a simulated/extended track record, using the track record of LF Ruffer Absolute Return Fund C acc.

# LF Ruffer Absolute Return Fund as at 31 Dec 2020

# Asset allocation **Currency allocation**

Asset allocation	%
Non-UK index-linked	25.7
Long-dated index-linked gilts	10.6
Gold and gold equities	8.0
Illiquid strategies and options	7.4
Cash	4.0
<ul> <li>Index-linked gilts</li> </ul>	1.9
UK equities	16.1
Japan equities	9.4
North America equities	7.2
Europe equities	6.3
<ul> <li>Asia ex-Japan equities</li> </ul>	3.4
Currency allocation	%
Sterling	70.0
US dollar	16.6
• Gold	8.1
• Yen	0.8
• Other	4.5

### 10 largest equity holdings\*

Stock	% of fund
Lloyds Banking Group	2.7
iShares Physical Gold	2.3
Countryside Properties	1.4
Barclays PLC	1.3
NatWest Group	1.2
BP	1.1
Royal Dutch Shell	1.1
Cigna Corporation	1.0
Tesco	1.0
Yara International	1.0

## 5 largest bond holdings

Stock	% of fund
UK Treasury index-linked 0.125% 2068	4.7
US Treasury 0.875% TIPS 2029	3.4
US Treasury 0.25% TIPS 2050	3.1
US Treasury 0.25% TIPS 2029	2.9
UK Treasury index-linked 1.25% 2055	2.8
*Excludes holdings in pooled funds	

Source: Ruffer LLP.

Pie chart totals may not equal 100 due to rounding.

The views expressed in this report are not intended as an offer or solicitation for the purchase or sale of any investment or financial instrument. The views reflect the views of Ruffer LLP at the date of this document and, whilst the opinions stated are honestly held, they are not quarantees and should not be relied upon and may be subject to change without notice.

The information contained in this document does not constitute investment advice and should not be used as the basis of any investment decision. References to specific securities are included for the purposes of illustration only and should not be construed as a recommendation to buy or sell these securities. Ruffer LLP has not considered the suitability of this fund against any specific investor's needs and/or risk tolerance. If you are in any doubt, please speak to your financial adviser.

The fund data displayed is designed only to provide summary information and the report does not explain the risks involved in investing in the fund. Any decision to invest must be based solely on the information contained in the Prospectus. Key Investor Information Document and the latest report and accounts

The fund's prospectus and key investor information documents are provided in English and available on request or from ruffer.co.uk. Please note that LF Ruffer Absolute Return Fund is a UK UCITS and is not registered for distribution in any country other than the UK. In line with the Prospectus, it is possible that at any one time the LF Ruffer Absolute Return Fund may invest more than 35% of its assets in transferable securities issued or guaranteed by an EEA state, one or more local authorities, a third country or a public international body to which one or more EEA States belong. The only aforementioned securities where Ruffer would currently consider holding more than 35% would be UK or US government issued transferable securities.

#### Fund size £4,650.2m

#### Fund information

		%
Ongoing Charges Figure		1.02
Annual management charge		1.00
Maximum initial charge		7.5
Yield		0.76
Minimum investment		£25m
Ex dividend dates		15 Mar, 15 Sep
Pay dates		15 May, 15 Nov
Dealing	,	ery Wednesday where this is a business day ness day of the month
Cut off	10am on Wednesday day) and the last busin	(where it is a business ness day of the month
	Accumulation	Income
ISIN	GB00B81SXL02	GB00B83HRZ70
SEDOL	B81SXL0	B83HRZ7
Investment	adviser	Ruffer LLP
ACD	Link Fund Solutions Limited	
Depositary	The Bank of New York Mellon (International) Limited	
Auditors		Ernst & Young LLP
Structure	Inv	Sub-fund of Asperior estment Funds (OEIC) UK domiciled UCITS Eligible for ISAs

#### Dealing line 0345 601 9610

# **Enquiries**

Ruffer LLP 80 Victoria Street London SW1E 5JL

+44 (0)20 7963 8254 rif@ruffer.co.uk

www.ruffer.co.uk

† © FTSE 2021, 'FTSE®' is a trade mark of London Stock Exchange Group companies and is used by FTSE under licence. All rights in the FTSE Data vest in FTSE and/or its licensors. Neither FTSE nor its licensors accept any liability in relation to the FTSE Data data. No further distribution of FTSE Data is permitted without FTSE's express written consent.

#### **Fund Managers**

#### Steve Russell

INVESTMENT DIRECTOR Graduated from Oxford in PPE and started work as an equity analyst at Confederation Life in 1987, progressing to Head of Equities. In 1999 he moved to

HSBC Investment Bank as Head

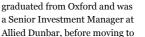


of UK and European Equity Strategy, before joining Ruffer in 2003.

#### David Ballance

INVESTMENT DIRECTOR

Previously International Equities Head at Rothschild Private Management, he graduated from Oxford and was a Senior Investment Manager at

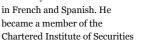


Threadneedle as Head of European Equities. He joined Ruffer in 2006.

#### Jos North

INVESTMENT DIRECTOR

Joined Ruffer in 2012, having graduated from Edinburgh University with an MA Honours in French and Spanish, He became a member of the



& Investment following completion of the CISI Diploma, receiving the highest mark in that year. He manages portfolios predominantly for institutional clients.

#### Ruffer LLP

Ruffer LLP manages investments on a discretionary basis for private clients, trusts, charities and pension funds. As at 30 November 2020, assets managed by the Ruffer Group exceeded £20.3bn.

Issued by Ruffer LLP, 80 Victoria Street, London SW1E 5JL Ruffer LLP is authorised and regulated by the Financial Conduct Authority. © Ruffer LLP 2021